

behind liquids™ since 1857



# **NEED MORE FLOW**

**OUT OF YOUR 3" PUMP?** 

The **3632 Liquid Transfer Pump** is designed to deliver flowrates up to 288 GPM at maximum rotation across a wide range of fluid applications and viscosities



- HIGHER FLOW RATE THAN TRADITIONAL TRUCK-MOUNTED 3" DESIGN
- MULTIPLE INSTALLATION ORIENTATIONS FOR EASIER INSTALL AND FLEXIBLE ROTATION
- HELICAL GEAR TECHNOLOGY FOR STRONGER TOOTH PROFILE AND QUIET OPERATION
- COMPACT, LIGHTWEIGHT DESIGN FOR EASIER MAINTENANCE AND INSTALLATION
- RATED SPEED UP TO 900 RPM

(706) 335-5551 sales@roperpumps.com www.roperpumps.com

# SHORTENED BACK PLATE

### **Smaller Backplate Design**

- · 4" Shorter and 8 lbs. Lighter
- Provides a more Compact Pump for Limited Space Installations
- Shorter Shaft allows Bearing Location closer to the Seal and Extends Seal Life

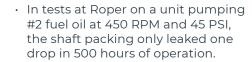


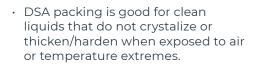
# Flexibility to use same pump configuration with PTO Shaft or Hydraulic Drives

- · Triple Lip Seal Available
- · Easy Seal Access for Quick Change
- Backplate Assembly Retrofits to Existing 3600 Series Pumps

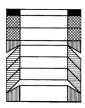
## **DSA PACKING**

DSA (Dry-run, Self-Adjusting) Packing is shaft packing designed to be virtually leak free.










# **SEAL OPTIONS**



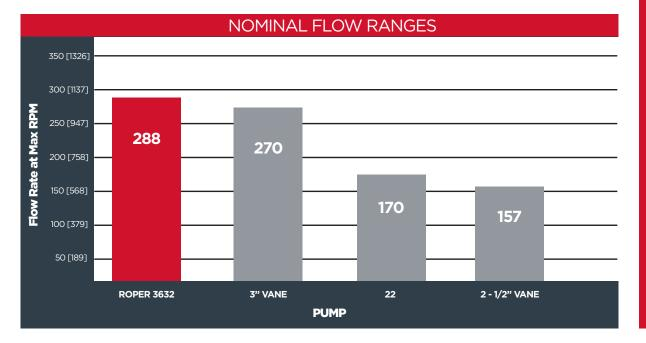






TRIPLE LIP SEAL WITH





(706) 335-5551 sales@roperpumps.com www.roperpumps.com